



# Accelerating Vector Database Performance through Disk-based Indexes with KIOXIA CD8P Series SSDs Deployed in an HPE® ProLiant® DL360 Gen11 Server

## Introduction

Artificial intelligence (AI) is becoming omnipresent and the list of applications, use cases and benefits are growing continually. Large language models (LLMs) are an important generative AI use case and include vast deep learning models pre-trained on large datasets. Storing these large datasets and the models' parameters can require a large amount of DRAM, which poses significant system design and cost challenges.

LLMs are trained on large amounts of text data consisting of words and sentences that derive semantic meaning and context to generate a meaningful response. However, oftentimes the model can generate irrelevant or factually incorrect responses. To prevent these incorrect responses (also known as Al hallucinations), Al developers have found ways to give the model a source of factual data that can be searched. This technique is known as Retrieval Augmented Generation (RAG) where indexing and searching of factual data is performed using a special type of database called a vector database (DB).

A vector DB stores original data (i.e., images, audio, text), as well as encoded data known as embeddings. Embedding models store vector data with high dimensionality, and Approximate Nearest Neighbor (ANN) algorithms are used to search for data points that are similar to the initial query data point. This approach can often be much quicker than an exhaustive linear search. Vector DB indexes can be created for vector datasets which allows for the similarity searches to complete even more quickly.

One of the most commonly used vector indexes, Hierarchical Navigable Small Worlds (HNSW), requires significant system memory that can become very expensive, as datasets and dimensionality grow. To counter the growing size of vector indexes, a new type of indexing was created that stores and searches the vector indexes using disk. More recent advances in vector DB indexing use Disk Approximate Nearest Neighbor¹ (DiskANN) algorithms that can offload the system memory footprint to disk without sacrificing performance. To support DiskANN algorithms, fast underlying storage is required.

This performance brief presents performance tests using DiskANN algorithms with a KIOXIA CD8P-R Series SSD (E3.S form factor, data center-class, read-intensive, and compliant with the PCIe\* 5.0 specification and NVMe™ 2.0 protocol). This drive delivers high-read throughput and low latency in support of a broad range of applications and workloads. The KIOXIA CD8P-R Series SSD deployed in an HPE ProLiant DL360 Gen11 server was used to hold two prepared Cohere™ datasets² and a LAION dataset in a Milvus®3 vector DB. The Cohere datasets included 1 million and 10 million vectors while the LAION dataset included 100 million vectors. All datasets utilized 768 dimensions per vector.

The tests determined whether the KIOXIA CD8P-R Series SSD using DiskANN algorithms can deliver similar or improved performance when compared with system memory-based indexes, such as HNSW. The tests were performed through VectorDBBench software.

The test results show that a KIOXIA CD8P-R Series SSD using DiskANN algorithms was able to outperform or match memory-based indexes using ANN algorithms in queries per second (QPS), QPS per dollar and recall, while effectively lowering the system memory footprint. The results also demonstrate that in order to support LLM vector DB applications, using SSDs can minimize system memory use. This enables DRAM resources to be freed for other tasks and is more efficient for processing large datasets, such as those used in data analytics, AI, and machine learning/deep learning applications.

The test results presented include a brief description of each workload test, a graphical depiction of the test results and an analysis. Appendix A covers the hardware and software configuration – Appendix B covers the configuration set-up and test procedures.

# **Test Results Snapshot**

A KIOXIA CD8P-R Series SSD using disk-based indexes in an HPE\* ProLiant\* DL360 Gen11 server delivered the following vector DB performance results when compared with system memory-based indexes:

### Queries per Second (QPS) (higher is better)

1M Vectors	10M Vectors	100M Vectors
+174%	+198%	+214%

# Total System Memory Used (lower is better)

1M	10M	100M
Vectors	Vectors	Vectors
-33%	-70%	-76%

# QPS per Dollar (higher is better)

1M	10M	100M
Vectors	Vectors	Vectors
+1.9x	+2x	+2x

# Recall (higher is better)

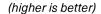
1M	10M	100M
Vectors	Vectors	Vectors
Similar	Similar	Similar

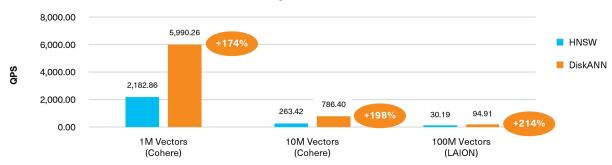
## Test Results<sup>4</sup>

### Metric 1: Queries per Second (Database Throughput)

This metric measured the number of queries per second (QPS) that the Milvus® vector DB can achieve when querying the vector space for a similarity search. Higher database throughput indicates that the compute resources are working more efficiently to scan through more vectors in the index faster. High database throughput enables the results of the similarity search to return to the LLM quickly. The DiskANN index, in conjunction with a KIOXIA CD8P-R Series SSD, is able to outperform an HNSW index at all dataset sizes. The database throughput results are in QPS and the higher result is better.

# **Queries per Second (Database Throughput)**



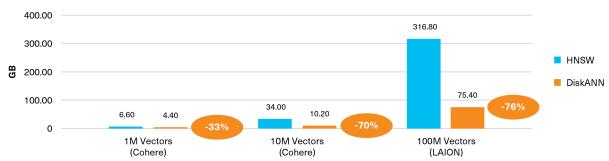


### Metric 2: Total System Memory Used

This metric measured the amount of system memory that was utilized by the Milvus process when the vector DB tests were run. In many cases, the combined size of the initial vector dataset, as well as the vector index that is created against this dataset, can become incredibly large. With vector indexes that are stored into memory, it becomes increasingly more expensive to install enough DRAM into a single server to hold the necessary data, with some data being so large that it exceeds the maximum capacity capabilities of a single node, forcing horizontal scaling. Algorithms that use disk instead of DRAM can lower and offload the system memory footprint requirement to run RAG-based applications. This capability allows for more efficient vertical scaling within individual nodes, which can lead to more effective horizontal scaling. System purchases can be altered so that less DRAM is required to run large vector DB datasets by storing the indexes on fast SSDs with much higher available capacities. The results are in gigabytes<sup>5</sup> (GB) and the lower result is better.

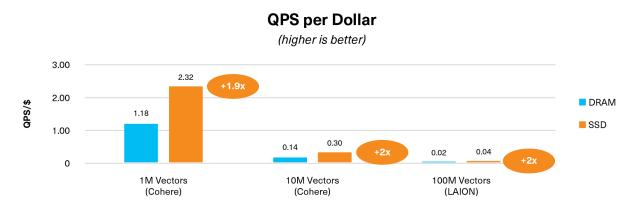
# **Total System Memory Used**





### Metric 3: QPS per Dollar

This metric measured the amount of costs that can be saved by switching to a disk-based index and SSD as opposed to a memory-intensive index in system memory without sacrificing vector DB throughput performance. With more expensive DRAM costs, coupled with larger datasets, it becomes inefficient, and in some cases, infeasible, to store all of this content into system memory. With KIOXIA CD8P-R Series SSDs, large capacities are available to provide a cost-effective solution. The results are in queries per second per dollar (QPS/\$) and the higher result is better.



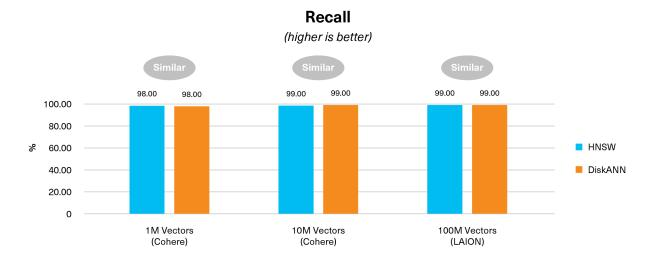
### Metric 4: Recall

This metric measured the ability of the Milvus® vector DB to find all relevant cases (true positives) within a vector space when conducting a similarity search. The results are then calculated using the following formula:

# True Positives True Positives + False Negatives

The recall shows what proportion of actual positives were identified correctly. From these calculations, the higher the recall, the more precise and similar the results will be when vector data is returned back to the Milvus vector DB.

The DiskANN index using the KIOXIA CD8P-R Series SSD was able to deliver similar recall when compared with the HNSW index. The results ensure that the similarity search returned a high percentage of relevant content without sacrificing performance. The results are in percentage (%) of recall and the higher result is better.



# **Analysis**

Using DiskANN algorithms to offload the system memory footprint to the KIOXIA CD8P-R Series SSD enabled the DRAM resource to be utilized for other processes and tasks, delivering cost-effectiveness especially since system memory can be expensive. The KIOXIA CD8P-R Series SSD with DiskANN algorithms used 33% less system memory at 1 million vectors, 70% less at 10 million vectors and 76% less at 100 million vectors when compared with a system memory-based index.

For queries per second (database throughput), the KIOXIA CD8P-R Series SSD with DiskANN algorithms performed significantly better at all dataset sizes. This means that IT personnel can substitute higher cost DRAM with less expensive SSDs without sacrificing performance. The KIOXIA CD8P-R Series SSD with DiskANN algorithms delivered 174% more queries per second at 1 million vectors, 198% more at 10 million vectors and 214% more at 100 million vectors when compared with a system memory-based index.

These performance results translate into cost savings as evident from the QPS per dollar results. The KIOXIA CD8P-R Series SSD with DiskANN algorithms delivered 1.9x higher QPS per dollar at 1 million vectors and 2x higher QPS per dollar at 10 million vectors and at 100 million vectors.

The recall results demonstrate comparable accuracy percentages of the KIOXIA CD8P-R Series SSD and DiskANN index when compared with a system memory-based index. This enables IT personnel to save on operating costs and cost of ownership by using SSDs to gain accurate vector DB performance metrics instead of investing/reinvesting in relatively more expensive DRAM system memory.

# **Summary**

The KIOXIA CD8P-R Series E3.S SSD and DiskANN index performed significantly better than a memory-based index at various vector DB sizes with regards to queries per second (database throughput) and also delivered comparable recall performance for accuracy. Lowering the overall system cost by utilizing fast storage devices as opposed to expensive DRAM to support a disk-based index versus a purely memory-based index was also demonstrated without sacrificing on performance. These drives are well-suited to support vector DBs that use DiskANN vector indexes as showcased by the test results. System design and associated purchases can be altered so that less DRAM is required to run large vector DB datasets by storing the indexes on fast SSDs.

### KIOXIA CD8P-R Series SSD Product Info

The KIOXIA CD8P Series SSD product line is data center-class and compliant with the PCle® 5.0 specification and the NVMe™ 2.0 protocol. These SSDs are available in 2.5-inch7 and Enterprise and Datacenter Standard Form Factor (EDSFF) E3.S form factors.

For this performance brief, the KIOXIA CD8P-R Series E3.S SSD was used with 1 DWPD<sup>8</sup> of endurance and a 7.68 terabyte<sup>5</sup> (TB) capacity. The product series supports up to 30.72 TB capacity in the 2.5-inch format and up to 15.36 TB in the E3.S format with the following performance specifications<sup>9</sup> (single port (1x4) mode):

Sequential Read: up to 12,000 megabytes per second (MB/s); includes the 15.36 TB model

Sequential Write: up to 5,500 MB/s; up to 5,300 MB/s for the 15.36 TB model

Random Read: up to 2,000,000 input/output operations per second (IOPS); includes the 15.36 TB model

Random Write: up to 200,000 IOPS; includes the 15.36 TB model

Data Center NAA-950

KIOXIA CD8P Series

CD8P

E3.S SSD<sup>10</sup>

KIOXIA CD8P Series SSDs are also available for higher endurance mixed-use applications and include 3 DWPD endurance and capacities up to 12.8 TB.

Additional KIOXIA CD8P Series SSD information is available here.

# Appendix A

# **Hardware/Software Test Configuration**

Server Information				
Model	HPE® ProLiant® DL360 Gen11			
No. of Servers	1			
No. of CPU Sockets	2			
CPU	Intel® Xeon® Gold 6426Y			
No. of CPU Cores	16			
CPU Frequency	2.5 GHz			
Total Memory	384 GB <sup>5</sup> DDR5 DRAM			
Memory Frequency	DDR5-4800			
Operating Syst	em Information			
Operating System	Ubuntu <sup>®</sup>			
Version	22.04.4 LTS			
Kernel	5.15.0-113-generic			
File System	Information			
File System	XFS*			
Mount Options	noatime, nodiratime			
Vector Database S	oftware Information			
Vector Database	Milvus*			
Version	2.4.4			
Test Softwar	e Information			
Test Software	VectorDBBench			
Version	0.0.7			
Vector Dimensions	768			
Dataset #1	Cohere™			
No. of Vectors (Dataset #1)	1M / 10M			
Dataset #2	LAION			
No. of Vectors (Dataset #2)	100M			
HNSW P	arameters			
M Vectors	30			
efConstruction	360			
ef	100			
DiskANN	Parameters			
search_list	100			
SSD Info	ormation			
Model	KIOXIA CD8P-R Series			
Interface	PCIe* 5.0 x4			
Protocol	NVMe™ 2.0			
No. of Drives	1			
Form Factor	EDSFF E3.S			
Capacity	7.68 TB			
DWPD	1 (5 years)			



# **Appendix B**

## **Configuration Set-up/Test Procedures**

## **Configuration Set-up**

An HPE® ProLiant® DL360 Gen11 server was setup with an Ubuntu® 22.04.4 LTS operating system.

One 7.68 TB KIOXIA CD8P-R Series E3.S SSD was installed into the server.

The SSD was setup with an XFS\* file system and mounted with noatime and nodiratime flags.

The Milvus® vector DB was downloaded and configured so that raw data, vectors and indexes would be stored onto the SSD.

The VectorDBBench load generator was installed to run a search performance test for various vector DB sizes.

The Cohere<sup>™</sup> and LAION datasets were downloaded and inserted into the Milvus vector DB. The Cohere datasets consisted of 1 million and 10 million vectors with 768 dimensions, while the LAION dataset consisted of 100 million vectors with 768 dimensions.

### **Test Procedures**

The VectorDBBench benchmark test was run utilizing an HNSW index and the following metrics were gathered:

- Total System Memory Used (in GB)
- Queries per Second (in QPS)
- QPS per Dollar (in QPS/\$)
- Recall (in %)

The tests above were then repeated with a DiskANN index.

The metrics were compared between the two indexes.



### NOTES:

The DiskANN repository requests the following citation:

Gmisc(diskann-gifthub; authors = Simhadri, Harsha Vardhan and Krishnaswamy, Ravishankar and Srinivasa, Gopal and Subramanya, Suhas Jayaram and Antonijevic, Andrija and Pryce, Dax and Kaczynski, David and Williams, Shane and Gollapudi, Siddarth and Sivashankar, Yarun and Karia, Neel and Singh, Aditi and Jaiswal, Shikhar and Mahapatro, Neelam and Adams, Philip and Tower, Bryan and Patel, Yash; title = DiskANN: Graph-structured Indices for Scalable, Fast, Fresh and Filtered Approximate Nearest Neighbor Search;

urls = https://github.com/Microsoft/DiskANN};

version = 0.6.1; vear = 2023:

- <sup>2</sup> Cohere dataset is part of the Cohere platform used to generate high-quality vector DB embeddings. The Cohere Embed API endpoint is used to generate language embeddings, and then those embeddings are indexed into the Pinecone™ vector DB for fast and scalable vector searches.
- <sup>3</sup> Milvus is an open-source vector database built to power embedding similarity search and Al applications, and makes unstructured data searches more accessible.
- <sup>4</sup> Read and write speed may vary depending on the host device, read and write conditions, and file size.
- <sup>6</sup> Definition of capacity: KIOXIA Corporation defines a megabyte (MB) as 1,000,000 bytes, a gigabyte (GB) as 1,000,000,000 bytes, a terabyte (TB) as 1,000,000,000,000 bytes and a petabyte (PB) as 1,000,000,000,000 bytes. A computer operating system, however, reports storage capacity using powers of 2 for the definition of 1Gbit = 2<sup>20</sup> bits = 1,073,741,824 bits, 1GB = 2<sup>20</sup> bytes = 1,073,741,824 bytes, 1TB = 2<sup>40</sup> bytes = 1,099,511,627,776 bytes and 1PB = 2<sup>40</sup> bytes = 1,125,899,906,842,624 bytes and therefore shows less storage capacity. Available storage capacity (including examples of various media files) will vary based on file size, formatting, settings, software and operating system, and/or pre-installed software applications, or media content. Actual formatted capacity may vary.
- <sup>6</sup> The QPS per Dollar metric was calculated by dividing the QPS metric reported in Metric 1 from the pricing available on public sources as of this publication date for the total amount of DRAM or SSDs used in the server solution for HNSW and DiskANN algorithms, respectively.
- 7 2.5-inch indicates the form factor of the SSD and not the drive's physical size.
- DWPD: Drive Write(s) Per Day: One full drive write per day means the drive can be written and re-written to full capacity once a day, every day, for the specified lifetime. Actual results may vary due to system configuration, usage, and other factors.
- 9 The KIOXIA CD8P-R Series E3.S SSD performance specifications provided by KIOXIA Corporation and accurate as of this publication. Specifications are subject to change.
- 10 The product image shown is a representation of the design model and not an accurate product depiction.

### TRADEMARKS:

Cohere is a trademark of Cohere Communications, LLC. HPE and ProLlant are registered trademarks of Hewlett Packard Enterprise Company and or its affiliates. Intel and Xeon are registered trademarks of Intel Corporation or its subsidiaries in the U.S. and/or other countries. Milvus is a registered trademark of LP Projects, LLC. WMe is a registered trademark of NVM Express, Inc. in the United States and other countries. PCle is a registered trademark of Pinecone, LLC. Ubuntu is a registered trademark of Canonical Ltd. XFS is a registered trademark of Silicon Graphics International Corporation or its subsidiaries in the United States and/or other countries. All other company names, product names and service names may be trademarks of third-party companies.

### DISCLAIMERS:

KIOXIA America, Inc. may make changes to specifications and product descriptions at any time. The information presented in this performance brief is for informational purposes only and may contain technical inaccuracies, omissions and typographical errors. Any performance tests and ratings are measured using systems that reflect the approximate performance of KIOXIA America, Inc. products as measured by those tests. Any differences in software or hardware configuration may affect actual performance, and KIOXIA America, Inc. does not control the design or implementation of third party benchmarks or websites referenced in this document. The information contained herein is subject to change and may render inaccuracies for many reasons, including but not limited to any changes in product and/or roadmap, component and hardware revision changes, new model and/or product releases, software changes, firmware changes, or the like. KIOXIA America, Inc. assumes no obligation to update or otherwise correct or revise this information.

KIOXIA America, Inc. makes no representations or warranties with respect to the contents herein and assumes no responsibility for any inaccuracies, errors or omissions that may appear in this information.

KIOXIA America, Inc. specifically disclaims any implied warranties of merchantability or fitness for any particular purpose. In no event will KIOXIA America, Inc. be liable to any person for any direct, indirect, special or other consequential damages arising from the use of any information contained herein, even if KIOXIA America, Inc. are advised of the possibility of such damages.

© 2024 KIOXIA America, Inc. All rights reserved.

